MS(360-380)MB-60H Full Black

360/365/370/375/380 WP







Better appearance

- Full-black tone makes the modules blend perfectly with the building roof, ideal for residential roofs and BIPVs
- Cleaner and more aesthetic than traditional modules and complements your home's architectural style
- The new layout design is uniform overall, and the vision is extremely beautiful



High customer value

- Lower LCOE (Levelized Cost Of Energy), reduced BOS (Balance Of System) cost, shorter payback time
- · Lower guaranteed first year and annual degradation
- · Designed for compatibility with existing mainstream system components
- Higher return on Investment



High energy yield

- Excellent IAM(Incidet Angle Modifier) and low irradiation performance, validated by 3rd party certifications
- The unique design provides optimized energy production under inter-rowshading conditions





On-grid residential

roof-tops



On-grid commercial/ industrial roof-tops



High reliability

- · Minimized micro-cracks with innovative non-destructive cutting technology
- Ensured PID resistance through cell process and module material control
- · Resistant to harsh environments such as salt, ammonia, sand, high temperature and high humidity areas
- Mechanical performance up to 5400 Pa positive load and 2400 Pa negative load
- · Class-C fire safety test passed



















MAXIMUM EFFICIENCY


20.7%

POSITIVE POWER TOLERANCE

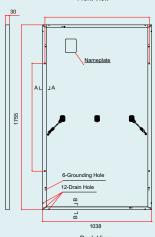
~+5W

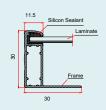


DIMENSIONS OF PV MODULE(mm)

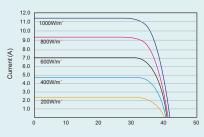


Front View

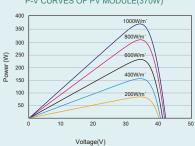




I-V CURVES OF PV MODULE(370W)



Voltage(V)
P-V CURVES OF PV MODULE(370W)



ELECTRICAL DATA (STC)

Peak Power Watts-P _{MAX} (Wp)*	360	365	370	375	380	
Power Tolerance-P _{MAX} (W)	0~+5					
Maximum Power Voltage-V _{MPP} (V)	33.6	33.9	34.2	34.4	34.7	
Maximum Power Current-I _{MPP} (A)	10.70	10.76	10.82	10.89	10.96	
Open Circuit Voltage-Voc (V)	40.7	41.0	41.3	41.6	41.9	
Short Circuit Current-Isc (A)	11.24	11.30	11.37	11.45	11.52	
Module Efficiency η m (%)	19.6	19.9	20.2	20.5	20.7	

STC: Irradiance 1000W/m², Cell Temperature 25°C, Air Mass AM1.5. *Measuring tolerance: ±3%.

ELECTRICAL DATA (NOCT)

Maximum Power-P _{MAX} (Wp)	271	275	279	283	287	
Maximum Power Voltage-V _{MPP} (V)	31.5	31.8	32.0	32.2	32.5	
Maximum Power Current-I _{MPP} (A)	8.60	8.65	8.71	8.77	8.83	
Open Circuit Voltage-Voc (V)	38.3	38.6	38.9	39.2	39.4	
Short Circuit Current-Isc (A)	9.06	9.10	9.16	9.23	9.28	

NOCT: Irradiance at 800W/m², Ambient Temperature 20°C, Wind Speed 1m/s.

MECHANICAL DATA

Solar Cells	Monocrystalline
Cell Orientation	120 cells
Module Dimensions	1755× 1038 × 30 mm (69.09× 40.86 × 1.18 inches)
Weight	20 kg
Glass	3.2 mm (0.13 inches), High Transmission, AR Coated Heat Strengthened Glass
Encapsulant Material	EVA
Backsheet	Black
Frame	30 mm(1.18 inches) Black, anodized aluminium alloy
J-Box	IP 68 rated (3 bypass diodes)
Cables	Photovoltaic Technology Cable 4.0mm² (0.006 inches²) Portrait: N 300mm /1100mm P 300mm / 1100mm Length can be customized
Connector	MC4 Compatible

*Please refer to regional datasheet for specified connector.

TEMPERATURE RATINGS

NOCT(Nominal Operating Cell Temperature)	43°C (±2°C)
Temperature Coefficient of PMAX	- 0.34%/°C
Temperature Coefficient of Voc	- 0.25%/°C
Temperature Coefficient of Isc	0.04%/°C

WARRANTY

15 year Product Workmanship Warranty	
25 year Power Warranty	
2.5% first year degradation	
0.5% Annual Power Attenuation	

*Please refer to product warranty for details

MAXIMUMRATINGS

Operational Temperature	- 40 ~ +85°C		
Maximum System Voltage	1500V DC (IEC)		
	1000V DC (IEC)		
Max Series Fuse Rating	20A		

PACKAGING CONFIGUREATION

Modules per pallet: 36 and 42 pieces

Modules per 40' container: 1014pieces



CAUTION: READ SAFETY AND INSTALLATION INSTRUCTIONS BEFORE USING THE PRODUCT.

© 2021 Maysun Solar Co.,Ltd. All rights reserved. Specifications included in this datasheet are subject to change without notice.

Website: www.maysunsolar.com