









W W W . E V E R L A S T P R O D U C T S . C A

ALUMINUM STORM DOORS FEATURES

MODERN



- Available with 2 1/4" doors only
- Available with retractable screen (SS, DSS, 3LSS. Full Lite Models only) Choice of Brass or Silver DX Handle

STYLES

- Self lubricating hinges
- Heavy wall extruded aluminum frame
- Diecast internal miter corners
- Durable baked enamel duracron finish
- Heavy duty torsion bar closer •
 - Installation hardware included
- Tempered safety glass
- Triple rubber sweep
- Victoria Doors #2 & #3 comes with interchangeable screen on top section only
- Standard DX handle

OPTIONS

CLASSIC




- Available with 1 1/2" & 2" doors only
- Not available with retractable screen



- Pet Mesh (Polycoated Fiberglass Screen Mesh)
- Bottom venting side slider
- Brass, Silver or Oil Rubbed Bronze box Sweep available.

OPTIONS DECORATIVE OPTIONS





15 Square V-Groove Design

V-Groove Design



V-Groove Design Sandblasted





Floral B Sandblasted




Floral C Sandblasted



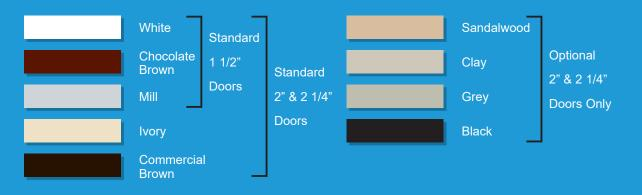
Sandblasted 3LSS artglass on side panels



Floral A



COLOUR OPTIONS



Everlast's exclusive colours are as true to life as can be reproduced in print. Actual colours may vary from print.

VINYL STORM DOORS FEATURES & BENEFITS

- Aluminum stiffener throughout for strength and maximum durability
- Fusion welded 45 degree corners with mechanically fastened 90° aluminum angle brackets for added strength
- Aluminum pre hung frame for easy installation
- Comes with choice of Brass, Silver or optional Oil Rubbed Bronze Elite Lever handle with matching door sweep
- Durable Euro paint available in standard paint finishes for exterior only (Interior available in white only)
- · For standard paint finishes please refer to our aluminum storm door colour chart
- Custom colours available upon request
- In compliance with storm door CGSB-82-GP-3M standard





Prestige Rectractable Screen



External Steel Corner Bracket



Internal Aluminum Stiffener



Internal Steel Corner Bracket

MAXVIEW



• Full tempered glass insert for maximum viewing.

 Perfect for not obscuring decorative glass inserts on entry doors.

PRESTIGE

- Hidden retractable screen for easy ventilation.
- Screen is hidden in top door rail. Slides from top down and locks into mulitple venting positions.
- Decorative horizontal SDL Bar.

VINYL PORCH ENCLOSURES

- Porch enclosures come standard with fixed panels
- Threshold included
- No exposed screws after installation
- All systems include Silver or Brass Elite Lever Hardware
- Modern Clean Lines
- Everlast Porch Enclosures are custom made to meet all of your unique requirements. Whether it is used for protection against the winter months or protection against mosquitoes in the summer, there are no limitations as to what your new Everlast Porch Enclosure can do for you

Available with:

- Sungate hardcoat LowE
- Retractable screen panels
- Executive Panel
- Oil Rubbed Bronze Lever hardware
- SDL Grills
- Euro finish UV reflective paint (Matte finish)



ALUMINUM PORCH ENCLOSURES CLASSIC STYLE ONLY

- All porch enclosures are constructed with 2" heavy wall extruded aluminum frame.
- Each enclosure comes with any classic style of our aluminum storm doors. Refer to our aluminum storm door section for selections.
- Upon receiving the porch enclosure all hardware and joining channels are provided for easy installation. All necessary U, L, & H channels are provided as required.
- Everlast Porch Enclosures are custom made to meet all of your unique requirements. Whether it is used for protection against the winter months or protection against mosquitoes in the summer; there are no limitations as to what your new Everlast Porch Enclosure can do for you.







HARDWARE

Dx Handle



Brass-25 White-24 Satin Silver-26 <u>Oil Rubbed Bronze-32</u>

Elite Lever Handle



Brass-50 Silver-60 Oil Rubbed Bronze-70

Keyed Deadbolt

t | Interior Deadbolt



Gold White Black Silver

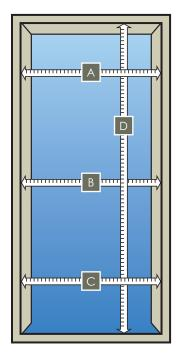
HOW TO MEASURE YOUR DOOR.

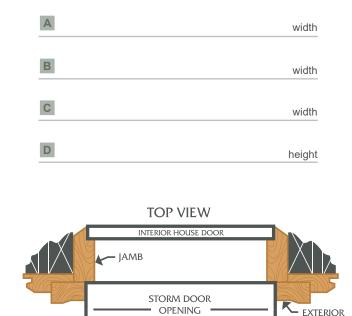
Brass-27

White-2KW

Satin Silver 2KSS

Oil Rubbed Bronze-2KORB





WIDTH

BRICK MOLD TRIM



W W W . E V E R L A S T P R O D U C T S . C A

299 Carlingview Drive, Etobicoke ON M9W 5G3 / Tel: 416-241-8527 / Toll Free: 1-800-897-5118